


INTELLIGENCE BETWEEN THE PANES



CONTENTS

Solutions for all-glass systems – GEZE IGG	4
Automatic sliding and telescopic sliding doors GEZE Slimdrive SL NT resp. SLT with IGG	5
Manual sliding wall system GEZE MSW with IGG	7
Manual sliding doors GEZE Perlan 140 with IGG	8
IGG double-action doors	10
IGG single-action doors	11
GEZE references	12

GEZE IGG – solutions for all-glass systems

Intelligence between the panes

Glass, besides timber and bricks, is one of the oldest building materials of mankind. Even today glass is still used - with upward tendency -, especially with regards to economical and ecological aspects. More than ever we take advantage of the outstanding physical properties of glass such as hardness, elasticity and the coefficient of heat transmission. Thus new and transparent living areas are created for people, animals and plants - without the need to make concessions to flexibility, protection, warmth or comfort. Modern production processes and hardware systems take an important share in this development.

GEZE IGG means that the profiles and hardware system are invisibly integrated between two panes – without any protruding visible parts on the glass surface. A perimeter printing on the interior side of the panes makes the fittings completely invisible to the human eye. Wherever fittings and profiles spoiled the aesthetic appearance of glass elements in the past, GEZE IGG will allow freedom in design in future. The continuous design of façades can now be realised without incongruity of style, irrespective of whether sliding partitions, sliding doors, single-action or double-action doors are planned.



MSW with IGG, Pavillon Lapidarij Novigrad, Istra, Croatia (Photo: Robert Les)

GEZE IGG SYSTEMS

Range of application

- · For interior and exterior installations
- · Automatic and manual sliding doors
- Manual sliding wall systems
- · Automatic and manual swing doors

Structure of the elements


- Exterior pane (types of glass: toughened safety glass ESG-H or laminated safety glass VSG of ESG)
- Spacer
- Holding profiles for the fittings
- Interior pane (types of glass: toughened safety glass ESG-H or laminated safety glass VSG of ESG)
- Edge printing of the panes (min. width 30 mm)
- · Perimeter printing in the gap between the panes
- Gap between the panes SZR 27 mm

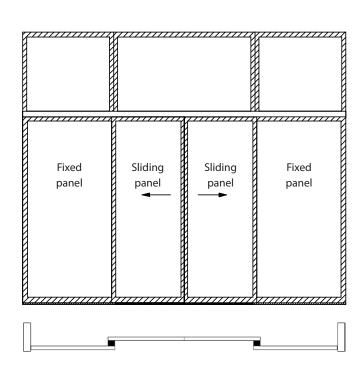
GEZE Slimdrive SL NT/SL NT-FR and SLT/SLT-FR with IGG

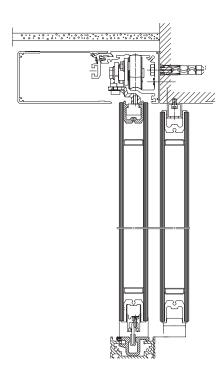
Advanced design owing to optimised technology

GEZE Slimdrive SLNT stands for optimised sliding door technology. With a construction height of only 7 cm this driving system convinces by perfection, requiring only a minimum of space: control with 16 bit high-performance micro processor, various setting possibilities, high reliability with all functions being maintained etc.









Product features

The reduction of the technology to the essential moreover offers considerable ecological and economical advantages:

- Environmentally friendly due to economical and ecological use of material and energy
- · Tailored-to-size system production
- · Simple, quick installation and adjustment
- · Safe maintenance diagnosis

The Slimdrive SL NT (SLT for sliding doors with telescopic opening) is a fully modular, all-aluminium construction system and consists of mounting profile, running rail profile, cover and side parts.

The drive simply disappears in the façade thus creating transparency and consequent aesthetics. Double nogging and mullion profiles are a thing of the past. What you get instead: frameless door leaves – without any compromises.

Simple installation – flexible use

All components and the cover can be fitted from behind. The Slimdrive SL NT and SLT drives are perfectly suitable for installation in nearly all common post-rail-façade profiles..

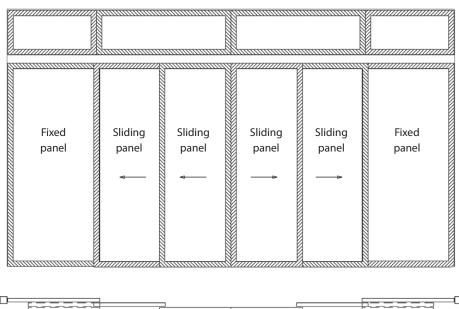
• Slimdrive SL NT-FR and SLT-FR are approved for the use on escape and rescue routes

TECHNICAL DATA

		Slimdrive SL NT/SL NT-FR	Slimdrive SLT/SLT-FR
Opening width	1-leaf	max. 3000 mm	-
	2-leaf	max. 3000 mm	max. 3000 mm
	4-leaf	-	1600 – 3600 mm
	1-leaf	125 kg	-
Max. leaf weight	2-leaf	2 x 125 kg	2 x 80 kg
	4-leaf	-	4 x 80 kg
Opening speed		max. 0.8 m/s	max. 0.8 m/s
Closing speed		max. 0.8 m/s	max. 0.8 m/s
Door leaf with IGG system		with concealed fittings	

IGG limits of application		
Max. weight of element	Fixed panel	200 kg
	Sliding door leaf Slimdrive SL NT	125 kg
	Sliding door leaf Slimdrive SLT	80 kg
Max. side ratio	Process-inherent	1:5
	Optimum running smoothness Slimdrive SL	1:3
	NT	
	Max. for Slimdrive SL NT and SLT	1:4
Door leaf height		up to approx. 3000 mm
Max. admissible deflection		8 mm or 1/200
Standard values	Weight per unit area for 2 x ESG 6	34 kg/m ²
	(IGG standard)	
	Weight per unit area for 2 x ESG 8	44 kg/m ²
	(1 side > 3000 mm)	


SLIMDRIVE SLT WITH IGG



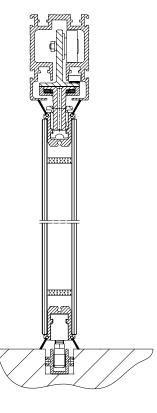
GEZE manual sliding wall system MSW with IGG

Transparent partition wall

GEZE MSW is the manual sliding wall system for transparent separation of rooms by means of moveable glass elements. A flexible modular system and the integration of leaf elements of different functions offer architects and designers the freedom to realise individual sliding walls. GEZE MSW offers optimum solutions for innovative all-glass design for pretentious building projects.



MSW with IGG, MSW with IGG, Pavillon Lapidarij Novigrad, Istra, Croatia (Photo: Robert Les)



Product features

- Excellent running proterties and almost silent operation due to the highquality precise roller bearings
- Minimal use of force required to manually slide the glass elements
- Fitting elements integrated in the gap between the panes
- Max. leaf weight 150 kg (with dual roller carriage)
- Suitable for door leaf heights tup to 3500 mm and widths up to 1200 mm (swing doors) resp. 1500 mm (sliding doors)
- Surrounding edge printing: horizontal min. 50 mm, vertical min. 30 mm
- Standard composition of panes: 2 x 6 mm toughened safety glass ESG-H, gap between the panes 27 mm
- Types of glass: ESG-H 6 mm (green glass) and ESG-H 6 mm (clear glass) for installation heights up to 3000 mm; ESG-H 8 mm (green glass) and ESG-H 8 mm (clear glass) for installation heights from 3000 mm to 3500 mm, other glass combinations possible (e.g. laminated safety glass VSG)
- Sealing: horizontally brush seals, vertically silicon seals
- · Continuous floor guide as an option

Range of application

Light and transparent room partitioning in the form of an integrated all-glass system using a modular concept. The perfect partitioning wall for use in hotels , congress and shopping centres or airports.

 Combination with fixed panels, double-action, single-action, swing and sliding doors possible

Integrated

GEZE IGG

GEZE Perlan 140 with IGG

Proven, robust and durable

GEZE Perlan 140 is a roller-guided sliding door system suitable for single, multiple and synchronous sliding doors. The elegant, understated design supports any desired spatial effect. The demanding technology, high-quality materials and first-class workmanship means that the sliding doors open with the least amount of force and make Perlan 140 the ideal solution for constant use in heavy frequented living and working areas.

PERLAN 140 WITH IGG

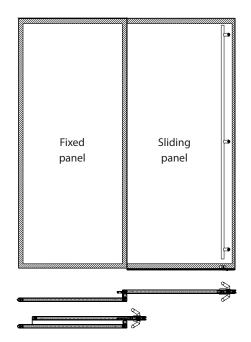
Product features

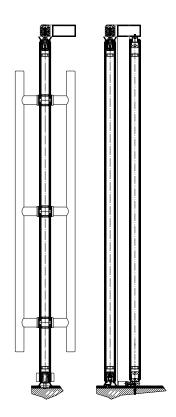
- 4 high-quality precision ball bearings
- Optimum load distribution due to triple pendulum suspension
- Precise guiding due to special track design, no lateral contact
- Runner channel of anodised light alloy; hanger bolts and nuts of special steel
- · Outdoor installation possible
- · Vertical and lateral adjustment
- Runner channel can easily be adjusted after installation
- Types of glass: toughened safety glass ESG-H 6 mm (green glass), ESG-H 6 mm (clear glass), other glass combinations possible (e.g. laminated safety glass VSG)
- Even possible in combination with SoftStop

Range of application

- · For all types of sliding doors: single, multiple leaves and synchronous
- · Wall and ceiling mounting
- For doors with a leaf weight of up to 140 kg
- Fixed panel up to 200 kg
- Max. height 2600 mm
- Version with SoftStop possible

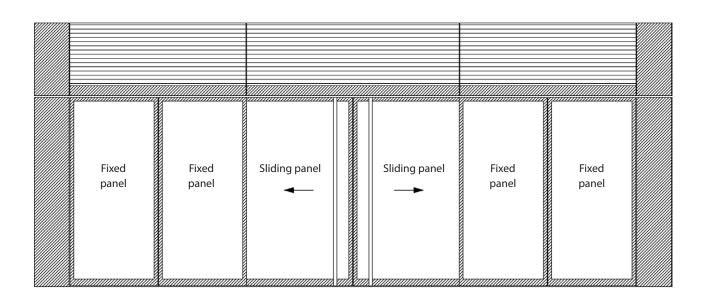
PERLAN 140 WITH IGG

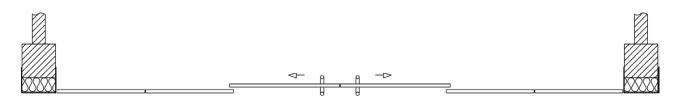




Standard installation

The leaves can be fixed to the wall or the ceiling using attachment brackets (hole interval 175 mm). The door is stopped at the top and at the bottom simultaneously by the stop buffer and an additional buffer that is fitted to the centre of the door or at the top.

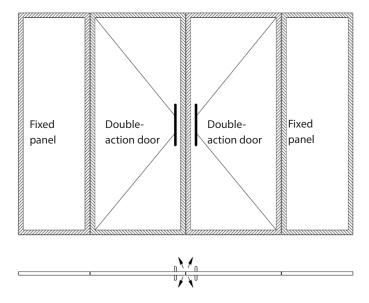




GEZE IGG double-action door

Flexibel to all directions

In banks, restaurants and hotels you often need doors that can be opened to both directions. The GEZE IGG double-action door offers the required flexibility and is suitable for every-day use, simultaneously offering high-quality and transparent construction. The double-action doors can be combined with the proven GEZE automatic door opening systems.



IGG DOUBLE-ACTION DOOR Product features

- Frameless all-glass element with fittings integrated between the panes (2 x 6 mm toughened safety glass ESG-H, gap between the panes 27 mm)
- · Allround perimeter printing
- Dimensions: door width max. 1250 mm, height max. 2600 mm
- Thickness of door leaf approx. 40 mm
- · Max. door leaf weight: 120 kg per leaf
- · Fixed panel max. 200 kg
- Types of glass: toughened safety glass ESG-H 6 mm (green glass), ESG-H 6 mm (clear glass), other glass combinations possible (e.g. laminated safety glass VSG)
- · Finish of spacers of ISO glazing: silver (standard), black or light grey
- Surface of integrated frame: C 35 (black)
- Types of mounting: frame, post-rail structure, wall installation
- With door closer: floor spring TS 500 NV / TS 550 NV

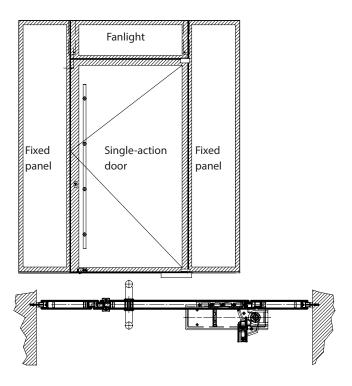
GEZE IGG single-action door

Simply ideal

Whether in public or private buildings: no doors are used more often than single-action doors. The GEZE IGG system allows the construction or even reconstruction of any sort of single-action doors. You are free to choose among a wide range of hinges, locks, handles, automatic closing and opening systems.







IGG SINGLE-ACTION DOOR P

Product features

- Frameless all-glass element with fittings integrated between the panes (2 x 6 mm toughened safety glass ESG-H, gap between the panes 27 mm)
- With surrounding edge printing. Width of printing depends on fitting options.
- Dimensions: door width max. 1250 mm, height max. 2600 mm
 Thickness of door leaf approx. 40 mm (ESG-H)
- Max. door leaf weight: 120 kg per leaf
- Fixed panel max. 200 kg
- Types of glass: toughened safety glass ESG-H 6 mm (green glass), ESG-H 6 mm (clear glass), other glass combinations possible (e.g. laminated safety glass VSG)
- Finish of spacer of ISO glazing: silver (standard), black or light grey
- Surface of integrated frame: C 35 (black)
- Types of mounting: frame, post-rail structure, wall installation
- With door closer: overhead door closer TS 5000/TS 3000 V, floor spring TS 550 / TS 550 E

GEZE references



 $Slimdrive\ SL\ with\ IGG,\ Kr\"{a}maren\ Shopping center,\ \"{O}rebro,\ Sweden\ (Photo:\ Torbj\"{o}rn\ Bergqvist\ Foto)$



 $IGG\ single-action\ door,\ Graphic\ Design\ Museum,\ Breda,\ Netherlands\ (Photo:\ Erwin\ Kamphuis)$

GEZE references



Slimdrive SLT IGG, Cafe Luitpold, Munich, Germany (Photo: Robert Sprang)



 $Slimdrive\ SL-FR\ IGG, conference\ centre\ W\"urzburg,\ Germany\ (Photo:\ Dirk\ Wilhelmy)$

You will find more product information in the relevant brochures, see ID numbers.

Door	technology
01	Overhead door closers ID 091593, ID 091594
02	Hold-open systems ID 091593, ID 091594
03	Integrated door closers ID 091609
04	Floor springs ID 091607
05	Sliding door gear systems and linear guides ID 123605, ID 008770, ID 000586
Autor	natic door systems
06	Swing doors ID 144785
07	Sliding, telescopic and folding doors ID 143639
08	Circular and semi-circular sliding doors ID 135772
09	Revolving doors ID 132050
10	Actuation devices and sensors ID 142655
Smok	e and heat extraction and window technology
11	Fanlight opening systems ID 127787
12	Electric opening and locking systems ID 154851
13	Electrical spindle and linear drives ID 154851
14	Electric chain drives ID 154851
15	Smoke and heat extraction systems ID 154851
Safet	y technology
16	Emergency exit systems ID 132408
17	Access control systems ID 132158
18	Panic locks ID 132848
19	Electric strikes ID 148666
20	Building management system ID 132408
Glass	systems
21	Manual sliding wall systems (MSW) ID 104377
22	Integrated all-glass systems (IGG) ID 104366
23	GEZE Patch fittings mono glass systems



ID 122521



The functionality, superior performance and reliability of GEZE door closers are impressive. A common design across the range, the ability to use them on all common door leaf widths and weights, and the fact that they can be individually adjusted makes their selection simple. They are continually being improved and enhanced with up-to-date features. For example, the requirements of fire protection and accessibility are fulfilled with a door closer system.

Automatic door systems

GEZE automatic door systems open up a huge variety of options in door design. The latest, innovative high-performance drive technology, safety, ease of accessibility and first class universal drive design set them apart. GEZE offers complete solutions for individual requirements. A dedicated division is responsible for the development and construction of individual special designs.

Smoke and heat extraction and window technology

GEZE smoke and heat extraction systems and ventilation technology provide complete systems solutions combining the many requirements of different types of windows. We supply a full range from energy efficient drive systems to natural ventilation and complete solutions for supplying and extracting air, also as certified SHEVs.

Safety technology

GEZE safety technology sets the standards where preventative fire protection, access control and anti-theft security in emergency exits are concerned. For each of these objectives GEZE offers tailored solutions, which combine the individual safety requirements in one intelligent system and close doors and windows in case of danger in a coordinated manner.

Building systems

In GEZE's Building Management System GEZE door, window and safety products can be integrated in to the security and control systems of the building. A central control and visualisation system monitors various automation components in the building and offers security through many different networking capabilities.

Glass systems

GEZE glass systems stand for open and transparent interior design. They can either blend discreetly into the architecture of the building or stand out as an accentuated feature. GEZE offers a wide variety of technologies for functional, reliable and aesthetic sliding wall or sliding door systems providing security with lots of design scope.



GEZE GmbH P.O. Box 1363 71226 Leonberg Germany

GEZE GmbH Reinhold-Vöster-Straße 21-29 71229 Leonberg Germany Telefon +49 7152 203 0 Telefax +49 7152 203 310 www.geze.com

Germany

GEZE GmbH Niederlassung Süd-West Breitwiesenstraße 8 71229 Leonberg Fel. +49 7152 203 594 Fax +49 7152 203 438 leonberg.de@geze.com

GEZE GmbH Niederlassung Süd-Ost Parkring 17 85748 Garching bei München Tel. +49 7152 203 6440 Fax +49 7152 203 77050 muenchen.de@geze.com

GEZE GmbH Niederlassung Ost Bühringstraße 8 13086 Berlin (Weißensee) Tel. +49 7152 203 6840 Fax +49 7152 203 76849 berlin.de@geze.com

GEZE GmbH Niederlassung Mitte/Luxemburg Adenauerallee 2 61440 Oberursel (b. Frankfurt) Tel. +49 7152 203 6888 Fax +49 7152 203 6891 frankfurt.de@geze.com

GEZE GmbH Niederlassung West Heltorfer Straße 12 40472 Düsseldorf Tel. +49 7152 203 6770 Fax +49 7152 203 76770 duesseldorf.de@geze.com

GEZE GmbH Niederlassung Nord Haus 11, 1. OG - Theodorstr. 42-90 22761 Hamburg-Bahrenfeld Tel. +49 7152 203 6600 Fax +49 7152 203 76608 hamburg.de@geze.com

Niederlassung Süd-West Reinhold-Vöster-Straße 25 71229 Leonberg Tel. +49 1802 923392 Fax +49 7152 9233 359 service-leonberg.de@geze.com

GEZE Service GmbH

GEZE Service GmbH Niederlassung Süd Parkring 17 85748 Garching bei München Tel. +49 1802 923392 Fax +49 7152 9233 859 service-muenchen.de@geze.com

GEZE Service GmbH Niederlassung Mitte Oberurseler Str. 69 61440 Oberursel Tel. +49 1802 923392 Fax +49 7152 9233 659 service-oberursel.de@geze.com

GEZE Service GmbH Niederlassung West Heltorfer Straße 12 40472 Düsseldorf Tel. +49 1802 923392 Fax +49 7152 9233 559 service-duesseldorf.de@geze.com

GEZE Service GmbH Niederlassung Nord-Ost Bühringstraße 8 13086 Berlin (Weißensee) Tel. +49 1802 923392 Fax +49 7152 9233 759 service-berlin.de@geze.com

GEZE Service GmbH Niederlassung Nord Theodorstr. 42-90, Haus 11 22761 Hamburg Tel. +49 1802 923392 Fax +49 7152 9233 459 service-hamburg.de@geze.com

Austria

GEZE Austria Wiener Bundesstrasse 85 A-5300 Hallwang Tel: +43 6225 87180 Fax: +43 6225 87180 299 austria.at@geze.com

Raltic States

GEZE GmbH Baltic States office Dzelzavas iela 120 S 1021 Riga Tel. +371 678960 35 Fax +371 678960 36 office-latvia@geze.com

Benelux

GEZE Benelux B.V. Industrieterrein Kapelbeemd Steenoven 36 5626 DK Eindhoven Tel. +31 4026290 80 Fax +31 4026290 85 benelux.nl@geze.com Bulgaria

GEZE Bulgaria - Trade Representative Office Nickolay Haitov 34 str., fl. 1 1172 Sofia Tel. +359 247043 73 Fax +359 247062 62 office-bulgaria@geze.com

China

GEZE Industries (Tianjin) Co., Ltd. Shuangchenzhong Road Beichen Economic Development Area (BEDA) Tianjin 300400, P.R. China Tel. +86 22 26973995 Fax +86 22 26972702 chinasales@geze.com.cn

GEZE Industries (Tianjin) Co., Ltd. Branch Office Shanghai Jia Little Exhibition Center Room C 2-102 Shenzhuan Rd. 6000 201619 Shanghai, P.R. China Tel. +86 21 52340960 Fax +86 21 64472007 chinasales@qeze.com.cn

GEZE Industries (Tianjin) Co., Ltd. Branch Office Guangzhou Room 17 C 3 Everbright Bank Building, No.689 Tian He Bei Road 510630 Guangzhou, P.R. China Tel. +86 20 38731842 Fax +86 20 38731834 chinasales@geze.com.cn

GEZE Industries (Tianjin) Co., Ltd Branch Office Beijing Room 1001, Tower D Sanlitun SOHO No. 8, Gongti North Road, Chaoyang District 100027 Beijing, P.R.China Tel. +86 10 59359300 Fax +86 10 59359322 chinasales@geze.com.cn

France

GEZE France S.A.R.L. ZAC de l'Orme Rond RN 19 77170 Servon Tel. +33 1 606260 70 Fax +33 1 606260 71 france.fr@geze.com

Hungary

GEZE Hungary Kft. Hungary-2051 Biatorbágy Vendel Park Huber u. 1. Tel. +36 23532 735 Fax +36 23532 738 office-hungary@geze.com

Iberia

GEZE Iberia S.R.L. C/ Andorra 24 08830 Sant Boi de Llobregat (Barcelona) Tel. +34 902194 036 Fax +34 902194 035 info@geze.es India

GEZE India Private Ltd.
MF 2 & 3, Guindy Industrial Estate
Ekkattuthangal
Chennai 600 097
Tamilnadu
Tel. +91 44 406169 00
Fax +91 44 406169 01
office-india@geze.com

Italy

GEZE Italia S.r.I Sede di Milano Via Giotto 4 20040 Cambiago (MI) Tel. +39 0295069 511 Fax +39 0295069 533 italia.it@geze.com

Sede di Roma Via Lucrezia Romana, 91 00178 Roma Tel. +39 06 726531 1 Fax +39 06 726531 36 roma@geze.biz

Poland

GEZE Polska Sp.z o.o. ul. Annopol 21 03-236 Warszawa Tel. +48 224 404 440 Fax +48 224 404 400 geze.pl@geze.com

Romania

GEZE Romania S.R.L. IRIDE Business Park, Str. Dimitrie Pompeiu nr. 9-9a, Building 10, Level 2, Sector 2, 020335 Bucharest Tel.: +40 212507 750 Fax: +40 316201 258 office-romania@geze.com

Russia

OOO GEZE RUS Gamsonovskiy Per. 2 115191 Moskau Tel. +7 495 93306 59 Fax +7 495 93306 74 office-russia@geze.com

Scandinavia – Sweden

GEZE Scandinavia AB Mallslingan 10 Box 7060 18711 Täby, Sweden Tel. +46 87323 400 Fax +46 87323 499 sverige.se@geze.com

Scandinavia – Norway

GEZE Scandinavia – Norway GEZE Scandinavia AB avd. Norge Industriveien 34 B 2073 Dal Tel. +47 63957 200 Fax +47 63957 173 norge.se@geze.com

Scandinavia – Denmark

GEZE Danmark
Branch office of GEZE Scandinavia AB
Mårkærvej 13 J-K
2630 Taastrup
Tel. +45 463233 24
Fax +45 463233 26
danmark.se@geze.com

Singapore

GEZE (Asia Pacific) Pte. Ltd. 21 Bukit Batok Crescent #23-75 Wcega Tower Singapore 658065 Tel: +65 6846 1338 Fax: +65 6846 9353 gezesea@geze.com.sq

South Africa

GEZE Distributors (Pty) Ltd. 118 Richards Drive, Halfway House, Ext 111, P.O. Box 7934, Midrand 1685, South Africa Tel: + 27 113158 286

Tel: + 27 113158 286 Fax: + 27 113158 261 info@gezesa.co.za

Switzerland

GEZE Schweiz AG Zelglimatte 1A 6260 Reiden Tel. +41 62 28554 00 Fax +41 62 28554 01 schweiz.ch@geze.com

Turkey

GEZE Kapı ve Pencere Sistemleri San. ve Tic. Ltd. Sti. İstanbul Anadolu Yakası Organıze Sanayı Bolgesi Gazi Bulvari Caddesi 8.Sokak No:8 Tuzla-Istanbul Tel. + 90 216 45543 15 Fax + 90 216 45582 15 office-turkey@qeze.com

Ukraine

LLC GEZE Ukraine ul. Viskoznaya, 17, Building 93-B, Office 12 02660 Kiev Tel./Fax +38 445012225 office-ukraine@geze.com

United Arab Emirates/GCC

GEZE Middle East P.O. Box 17903 Jebel Ali Free Zone Dubai Tel. +971 48833 112 Fax +971 48833 240 gezeme@geze.com

United Kingdom

GEZE UK Ltd.
Blenheim Way
Fradley Park
Lichfield
Staffordshire WS13 8SY
Tel. +44 15434430 00
Fax +44 15434430 01
info.uk@geze.com

GEZE REPRESENTATIVE